# **OWELLS SMALL MACHINE 1**

# **COWELLS VERTICAL MILLING MACHINE**





### **Standard Features**

- Massive Cast Iron Construction
- **Dovetail Slidways**
- Lockable Slideways
- Electronic Speed Control
- 40-4000rpm speed range
- Fine Vertical Feed
- Precision Angular Contact Bearings
- Toothed Belt Drive
- Portable Unit
- 5 year Guarantee

# Catalogue Ref: B100

An extremely accurate and robust Vertical Milling Machine of massive cast iron construction to absorb the vibration and stress of milling. Capable of machining tough material with accuracy, the Mill may also be used for co-ordinate drilling. The machine has a 4000 rpm electronic variable speed control and positive non-slip toothed pulleys and belt drive. Each machine is individually hand fitted by an experienced engineer to exacting tolerances. All electrics are safely housed in the cast aluminium base unit. The V. Mill may be fixed down or used as a free standing unit if portability is required.



The Headstock is of a massive iron casting and is aligned, fixed and dowelled in accurate alignment with the V. Mill table. 0.012mm (0.0005") over a table length of 180mm (7.0"). The headstock incorporates two 48mm diameter, precision, angular contact bearings. The headstock spindle is hardened and ground and carries a fine threaded adjuster nut for bearing pre-load and the elimination of spindle end-float. High tolerance bearing caps are fitted for the protection of the bearings. The headstock spindle has been designed to accept Cowells tooling (collets, flycutters, drill chucks and arbors. See the Vertical Mill accessory page). The headstock spindle has an internal engagement pin and tooling is secured in the precision ground mouth and bore of the spindle via a draw in bar supplied with the machine.

### **Slides**


All slide ways are dovetail in form and fitted with gib strips for the elimination of play and eventual wear. Clamping locks are also fitted so that each slide may be locked during the machining process thereby ensuring rigidity...


## Column, Knee, Saddle and Table

All machined from solid cast iron bar providing the mass, stability and rigidity so essential in any quality machine tool and of particular emphasis in milling work where interference cuts are common. The table has two Tee slots for the mounting of accessories (see the Vertical Milling Machine Accessory page) such as Dividing Head (RGB61) and Machine Vice (RGB57)

### **Handwheels**

The handwheels fitted to the table and cross slide are stainless steel. The large diameter handwheel fitted to the Vertical feedscrew is of a durable nylon with steel insert. All handwheels are fitted with very accurate computer laser etched, re-set to zero, calibration dials. The clearly marked dials are graduated in 50 increments of 0.02mm.











# **Drive System**


The British manufactured Parvalux electric motor has a 4000 rpm. capability and a continuously rated output. Variable speed drive is provided through an electronic speed control board. Toothed pulleys are fitted to both motor and headstock and the toothed drive belt ensures positive non-slip drive. A quick release fibreglass guard shrouds pulleys and belt.


### **Base Unit**

The cast aluminium base unit houses the electronic speed control board and switchgear. The base is provided with four pre-drilled fixing lugs. The Vertical Mill can however be used as a free-standing unit should constant portability be required.


# **Cutting gear wheels and pinions between centres**

Raising blocks for the (RGB61) Dividing Head and lathe tailstock are available for gear/clock wheel & pinion cutting. The Vertical Milling Machine can be supplied with an extra length table and knee so as to accommodate a pinion length of 75mm between Dividing Head and Tailstock and a maximum wheel blank diameter of 110mm.















# **Electrical Specification**

Motor: 220/240v Parvalux D.C. 4000 r.p.m. continuously rated, 125 watt output. Spindle Speed: 40- 4000 r.p.m. through electronic board AC input DC output. Switchgear: On/Off switch with green neon warning lamp, potentiometer with anodised aluminium control knob. 110/115v 60Hz electrics available for U.S.A.

# **Mechanical Dimensions**

Table - 203 x 50mm - 8 x 2 "
Longitudinal Travel - 150mm - 6"
Crossfeed Travel - 80mm - 3.1"
Vertical Travel - 164mm - 6.5"
Feedscrew Pitches - 1mm

### **Physical Dimensions**

Height - 420mm - 16.6" Length - 260mm - 10.25" Width - 343mm - 13.5" Weight - 25Kg - 55 lbs